

Wide Angle Diffusers

45° Glass Diffuser



Features and Advantages

High quality homogenizers for spanning a defined angle from collimated light. A top hat or cos⁻² profile with steep slopes and high homogeneity can be created along one dimension in angular space. Combining two diffusers creates a homogeneous rectangular distribution. Especially designed for high laser input powers, using low absorption glass or fused silica for optimized LIDT.

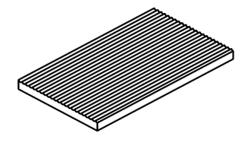
The new diffusers provide line or rectangular shape, steep slopes, high optical efficiency, wide angles, repeatability, no zero order, no hot spots, no degradation under UV.

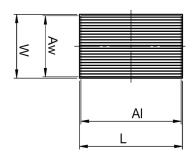
Product Specifications

Product Code		ZLA003345 ⁽¹⁾⁽³⁾
Specification Data	Unit	
Design Angle (FWHM)	0	45
Design Angle (FW/e²)	0	60
Angular Output Profile ⁽²⁾		Cos ⁻²
Spatial Output Profile(2)		Top Hat
Material		Fused Silica
Length (L)	mm	2.9 ± 0.1
Width (W)	mm	2.6 ± 0.1
Thickness (T)	mm	0.5 ± 0.05
Clear Aperture (Al x Aw)	mm²	2.64 x 2.34
Refractive Index		1.45
Design Wavelength	nm	940
AR Coating ⁽⁴⁾	nm	790 - 990
Transmission ⁽⁵⁾	%	99

⁽¹⁾ Example for customization — design, dimensions and coating on request

Product Drawing (mm)





1

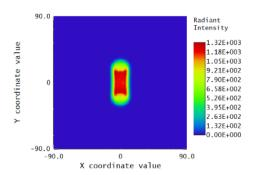
 $^{^{(2)}}$ M 2 > 10 and minimum beam size >2.5mm FW/e 2 advised to ensure steep slopes and high homogeneity

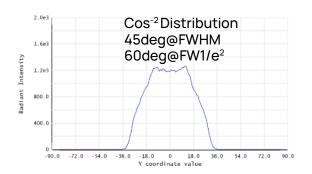
 $^{^{(3)}}$ Optimization design based on VCSEL Lumentum 364e

⁽⁴⁾ Customization for coating design is available

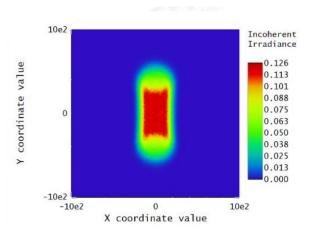
⁽⁵⁾ Transmission at design wavelength±10nm and angle of incident 0-30°

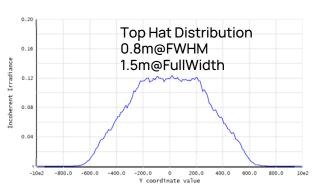




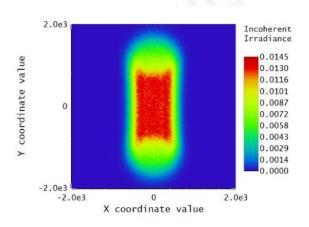


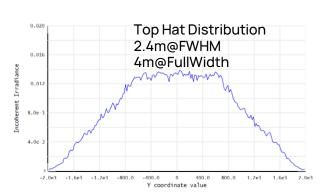
Angular Distribution Pattern (Left) and Angular Output Profile (Right)





Spatial Distribution Pattern (Left) and Spatial Output Profile (Right), 1 meter away from Diffuser

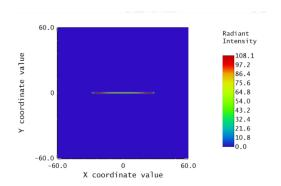


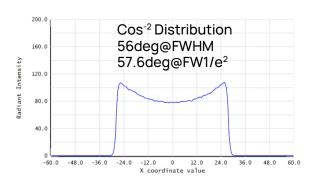


Spatial Distribution Pattern (Left) and Spatial Output Profile (Right), 3 meters away from Diffuser

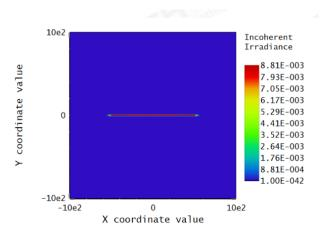
⁽⁶⁾ Simulation based on VCSEL Lumentum 364e@940nm, the original divergence of lasing emitters is 13.5deg@FW1/e².

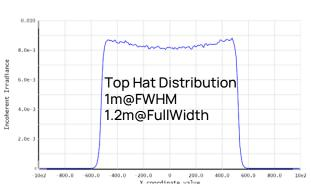




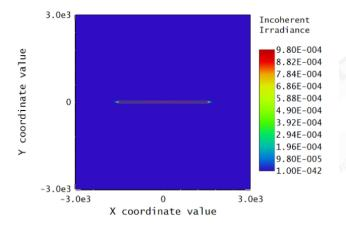


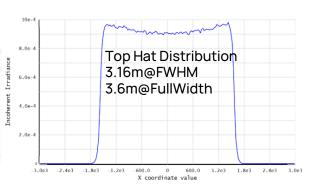
Angular Distribution Pattern (Left) and Angular Output Profile (Right)





Spatial Distribution Pattern (Left) and Spatial Output Profile (Right), 1 meter away from Diffuser





Spatial Distribution Pattern (Left) and Spatial Output Profile (Right), 3 meters away from Diffuser

⁽⁷⁾ Simulation based on DPSSL@1064nm, the original divergences of lasing diodes are FA@0.172deg and SA@1.335deg